

## How to Input COVID-19 Immunization Attestation (Students)

This guide will show you how to input your COVID-19 immunization information to confirm that you have been vaccinated. First, two tips:

- Your screen may look different than the images you see in the directions below. The number of tiles you see and the options you have in drop-down menus will depend on your role at the college.
- The <u>Highline ITS Help Desk</u> can help if you have problems with sign-in credentials, usernames or passwords.

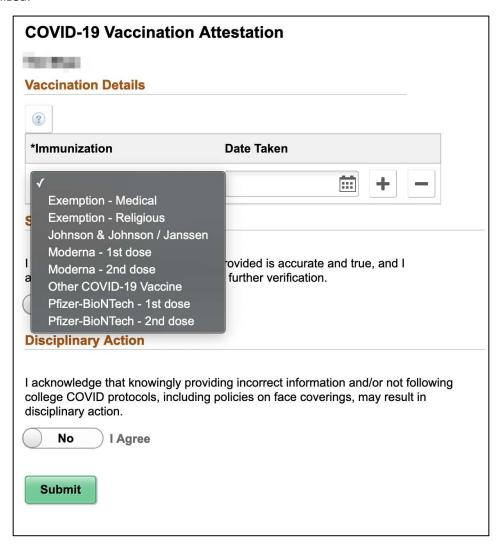
## **Directions**

- 1. Log in to ctcLink.
  - **Note:** Immunization Attestation is not available in the mobile version of ctcLink. You must use the regular ctcLink student portal by logging in at the link above.
- 2. On the ctcLink Student Homepage, click the Immunization Attestation tile.



**3.** The **COVID-19 Vaccination Attestation** page will display. In the **Vaccination Details** section, select the immunization or exemption type from the **Immunization** drop-down list and input the date received in the **Date Taken** field.

**Note:** Highline exemption policies and processes are still under review. If you submit an exemption request, you will be contacted to complete the process when it has been finalized.

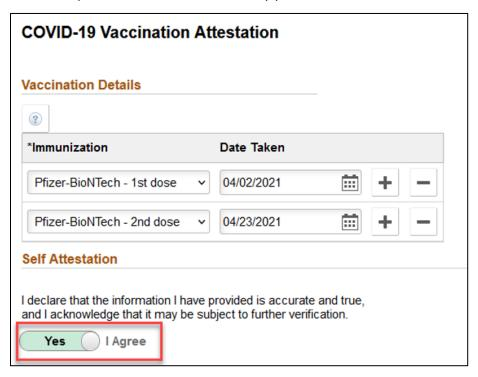


**4.** To input your second dose information, click the **Plus [+]** sign to add another row and repeat step 3.

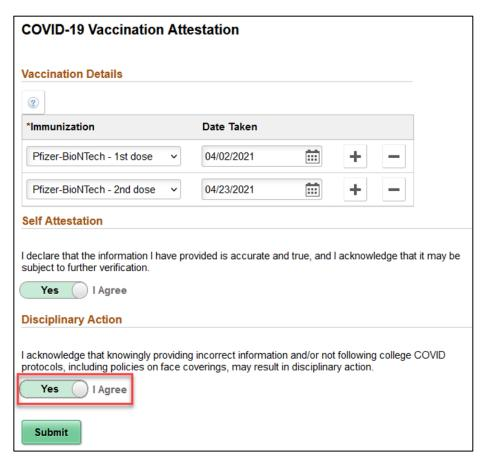


**5.** In the **Self Attestation** section, click **I Agree** to change the slider from **No** to **Yes**, confirming that you agree with the statement.

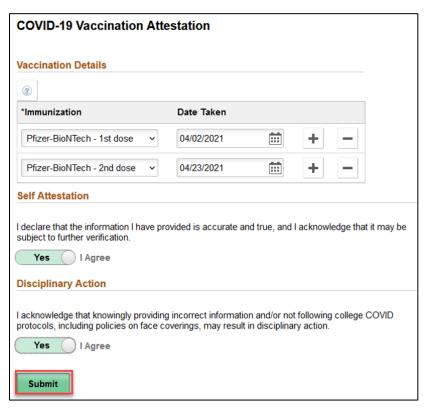
**Note:** Your record may be randomly selected for a verification audit, meaning that you would be asked to provide documentation to verify your immunization data.



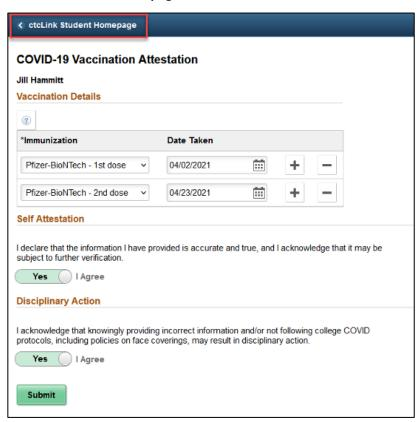
**6.** In the **Disciplinary Action** section, click **I Agree** to change the slider from **No** to **Yes**, confirming that you agree with the statement.



7. Verify your information is accurate and click **Submit** to save.



**8.** Your information will be saved, but you will stay on the page. Click the **ctcLink Student Homepage** link at the top left of the page to return to the **ctcLink Student Homepage**.



**9.** You can return to the **COVID-19 Vaccination Attestation** page to make updates. For example, you can input information now about your first dose and return later to enter information about your second dose.